WOLF'S PLUMB BOB NEWS 2014

Issue 11 November 1, 2014

DISPLAY OF PLUMB BOBS

Author: Wolf Ruecker www.plumbbobcollectors.info

Dear Fellow Collector,

Dear reader of the PLUMB BOB NEWS,

As always, I am searching for new material and information associated with plumb bobs.

Please feel free to share new photos, catalogs, articles or stories of a personal nature.

I welcome input from fellow collectors!

Wolf

DISPLAY OF PLUMB BOBS

TABLE OF CONTENT

1.	INTRODUCTION	130
2.	COLLECTION FROM Todd G., Seattle, U.S.A.	130
3.	SOMETHING TO SMILE ABOUT	144
4	REMARK	144

1. INTRODUCTION

This newsletter will show you the display of plumb bobs from an American collector.

To learn more how other collectors presented their beauties, please visit my website www.plumbbobcollectors.info and go to sub-page EXHIBITIONS/DISPLAYS. There you find my presentation from our meeting in Paris 2008:

SHOWROOMS, DISPLAYS and SHOW CASES from 20+ plumb bob collectors.

2. COLLECTION FROM Todd G., Seattle, U.S.A.


Since one year I have contact to a collector in the northwest of America. Recently he sent me a bunch of pictures from the display of his collection and gave them free for publication.

Some of them I selected and show them below by adding some information and

details

Todd, I thank you for sharing these photos with the community of plumb bob collectors worldwide.





Details of the hooks and how they are used.





At the first view there are a lot of massive and heavy brass plumb bobs. A lot of collectors love this type of plumb bobs and the price is not at the lower end of the scale ©. (too expensive for me)







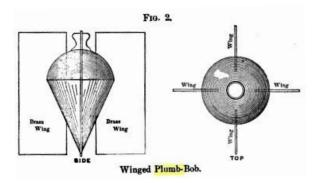


Even when this one is claimed "trench art", it may also be a modification for mining plummets, as the next drawings show. "winged plumb bobs" are used to stabilize the plumb bob in a liquid to come quicker to rest.

Especially in deep shafts for the mining surveying.

Copy from TRANSACTIONS MINING 1895:

Fig. 2 represents my "winged" plumb-bob. I think it would be highly serviceable in shafts not more than 200 or 300 feet in depth. As a final measure, I obtained from Messrs. Gurley a side telescope, which A. S. Aloe & Co., of St. Louis, attached to my transit. In order to adjust the instrument thoroughly, I suspended one of my "winged" plumb-bobs in oil, with fine piano-wire, from a high trestle, on which I adjusted the axis on the standards after having adjusted the line of collimation in the main telescope.



Other type of a winged plumb bob:

PLUMBING DOWN A SHAFT

and the form shown in Fig. 135 is a good one, since it prevents rotary as well as lateral oscillations. It should hang near the top of the vessel as the wire will be in a high state of tension and will stretch considerably. A mark should also be made on the wire showing how far the bob is above the bottom of the vessel. The liquid must be a true one (not a mud

or slime) and it must be neither too limpid nor too viscous; for in the former case it will not stop the oscillations within a reasonable period, and in the latter the bob may not reach the central position quickly enough. The amplitude Fig. 136. Type of the vibrations of the plumb-bob decreases in of Plumb-Bob a fixed ratio with equal increments of time, and the viscosity of the fluid should be such as to Down a Shaft. make each oscillation, say, about one-quarter of the preceding.



297

from PRINCIPLES OF SURVEYING 1907































plumbbobwolf@t-online.de










This was just a selection of the quantity of nice and huge brass plumb bobs from the collection of Todd G.

I also saw on the pictures some other plumb bobs of interest:

This one is marked: THE BOSS BOB PAT PEND





Since I have published in 2007 50 newsletters with patented plumb bobs, I know the patent of this plumb bob.

The BOSS bob is patented by Alfred E. BOSSERDET May 3, 1927 patent number US 1,626,717

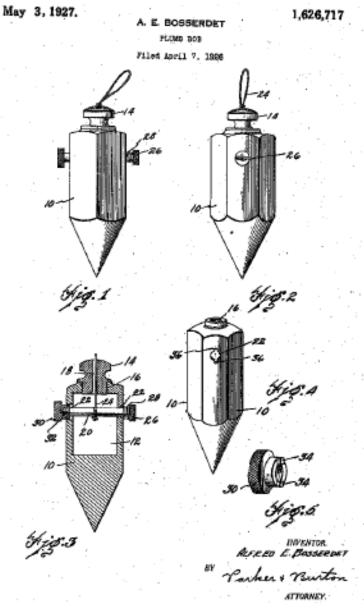
You can find the full patent letter by searching on GOOGLE or in the American Patent Office.

Patented May 3, 1927. 1,626,717


UNITED STATES PATENT OFFICE.

ALFRED E BOSSERDET, OF DETECT, MICHIGAN, ASSIGNOR OF OWN-HALF TO EDWARD HUNERING OF DETECT, MICHIGAN.

FLUMB BOS.

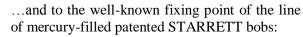






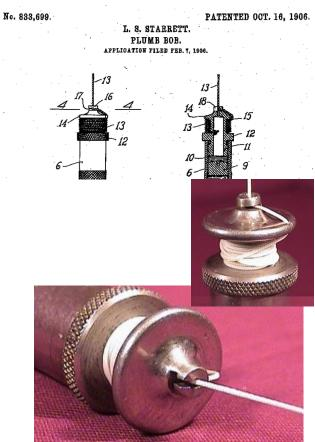


The details of these two plumb bobs remember me to the special system of the BERGMANN TOOL Buffalo N Y cap ...









plumbbobwolf@t-online.de

The bobs 70 and 71 are the well-known speed bob design patent US des. pat 198470 Joseph PRUTCH 1964 with the special "squeeze brake" with two half "peanuts".





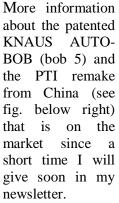
Bobs 70+71





plumbbobwolf@t-online.de











Now some series of mechanical plumb bobs: SUVERKROP.



STARRETT mercury filled:



Some PBs with internal reel.



And some very tiny plumb bobs:



plumbbobwolf@t-online.de

On the left side you see two BUFF&BUFF plumb bobs.



These tiny plumb bobs exist as ear rings or they



are fixed to a business card that BUFF sent to his clients.











For more information about these excellent plumb bobs visit my website on subpage "LEISTNER and HEIMBACH" to read the story:


> The German Art of Metalwork" St. Louis and St. Charles Missouri. By Nelson Denny and Mike Urness



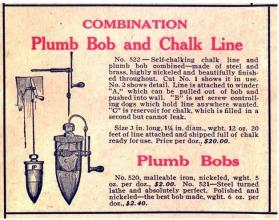
This RIDELY combination tool (chalk line and plumb bob) has a very special handle that is also used as NAIL to fix the chalk line at the beginning. So it can't get lost.



Also the wiper and stopper system is very special.



RIDGELY CATALOGUE 1912 page 15 detail



And now a pair of very huge MINING PLUMMETS.

Details about mining plummets you will find in my newsletter 2009-03.













And then there are a lot of boxes with other plumb bobs (perhaps in these boxes are also some plumb bobs of interest, but I found not the time to check them all).

Only mentioned a few: Perfection, Goodell-Pratt, Stanley, English onion-shaped plumb bobs, six-sided (can't roll), colored, depth measuring bobs etc.

Plumb Bobs These Plumb Bobs are made to satisfy the most particular workmen. The Bodies are brass, knurled, polished, and nickel plated, and filled with heavy metal to give the required weight. The points are steel, tempered, ground, and polished. Every one is furnished with six feet of laid twine. Price, Esch No. 539. 8 ounces....(YUERN) \$1.25 No. 540. 12 ounces....(YUERN) 1.70 No. 541. 16 ounces....(YUERN) 1.80 Packed one in a pasteboard box.













I think every collector has such boxes. ©





If you would send me some photos of your collection, I would be happy to give my comments.

3. SOMETHING TO SMILE ABOUT

Sometimes are offered (for a lot of money) "patented plumb bobs" with maker names like **AIRCO** U.S.A or **BOC** PAT. No. 6606-1910 ACETYLENE 1/32 from England. See figures below.



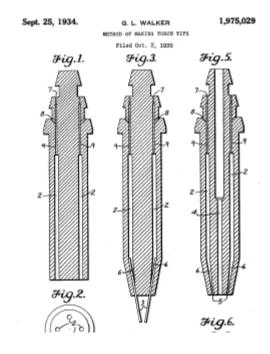


They are looking nice, but they are



"upgraded" with some screws or tips from simple TORCH TIPS (that you can buy for \$1.00 each) to (expensive) PATENTED PLUMB BOBS ☺

This is a patent page of such a tip:



No problem to buy them, but remember where they come from

Good hunting

4. REMARK

DEAR READER OF THE PLUMB BOB NEWS, DEAR FELLOW COLLECTOR,

This is an article of the monthly published WOLF'S PLUMB BOB NEWS that is sent on demand as PDF-file attachment by email. FREE.


You can see all former publications on the website www.plumbbobcollectors.info on sub page "download publications".

Remarks and contact by email: plumbbobwolf@t-online.de

Enjoy it

Wolf Ruecker

PS. This NEWSLETTER is also available in GERMAN.



For us THE WORLD TURNS AROUND

THE PLUMB BOB